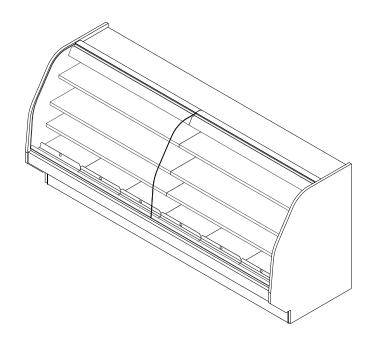
GENERAL NOTES:

• "---" Indicates that the feature is not an option on this case model and/or the data is not yet available at this time.



SHIPPING WEIGHT			
Case Weight			
BLF-R			







Intertek

Intertek

ENGINEERED FOR STORES WITH AMBIENT CONDITIONS NOT TO EXCEED 75° AND 55% RELATIVE HUMIDITY. DUE TO ENGINEERING IMPROVEMENTS SPECIFICATIONS MAY CHANGE WITHOUT NOTICE. ALL MEASUREMENTS ARE TAKEN PER ASHRAE-72-2005 SPECIFICATIONS. HILLPHOENIX REFRIGERATED DISPLAY CASES FOR SALE IN THE UNITED STATES MEET OR EXCEED DEPARTMENT OF ENERGY 2017 REQUIREMENTS. NUMBERS ARE BASED ON STANDARD CASE SIZES. CONSULT ENGINEERING.

BLF-R

Rev. Date	Rev.#	Rev. Title
10-02-20	3	ENDVIEW UPDATE
05-14-20	2	DATA UPDATE



ELECTRI	CAL DA	ГА								
			ficiency ins	Anti-Condensate (Air Sweep) Fans		Drain Heaters		Optional Defrost Heaters		
	Fans	120	Volts	Fans	120	Volts	120	Volts	208	Volts
Case Length	Per Case	Amps	Watts	Per Case	Amps	Watts	Amps	Watts	Amps	Watts
48"	2	0.60	72	1	0.24	20				
59"	2	0.60	72	1	0.24	20				
77"	3	0.90	108	2	0.48	40				
96"	3	0.90	108	2	0.48	40				
113"	4	1.20	144	3	0.72	60				
144"	4	1.20	144	3	0.72	60				

LIGHTING DATA							
			Clearvoyant 4 LED Lighting (Per Light Row)				
	Lights		Standard (Cornice			Power nice)	
Case	Per	Light	120	Volts	120	Volts	
Length	Row	Length	Amps	Watts	Amps	Watts	
48"	1	4'	0.05	5.9	0.12	14.9	
59"	1	4'	0.05	5.9	0.12	14.9	
77"	2	3'	0.08	9.4	0.20	23.8	
96"	2	4'	0.10	11.8	0.24	29.8	
113"	2	4'	0.10	11.8	0.24	29.8	
144"	3	4'	0.15	17.7	0.36	44.7	

GUIDELINES AND CONTROL SETTINGS (DX)					
BTUH	/ft	Superheat			Discharge Air
		Set Point @ Bulb	Evaporator	Discharge Air	Velocity
Conventional	Parallel	(°F)	(°F)	(°F)	(FPM)
451	428	10 - 14	24	31	580 - 600

NOTES:

- "---" Indicates that the feature is not an option on this case model and/or the data is not yet available at this time.
- · Listed BTUH indicates unlighted shelves. Add the following for lighted shelves:

4' Shelf LED: 36 BTUH 4' Canopy LED: 72 BTUH 3' Shelf LED: 27 BTUH 3' Hi-Output LED: 54 BTUH

- · Listed discharge air velocity represents the average velocity at the peak of defrost.
- * Time-off duration for defrost with no termination control.







ENGINEERED FOR STORES WITH AMBIENT CONDITIONS NOT TO EXCEED 75° AND 55% RELATIVE HUMIDITY. DUE TO ENGINEERING IMPROVEMENTS SPECIFICATIONS MAY CHANGE WITHOUT NOTICE. ALL MEASUREMENTS ARE TAKEN PER ASHRAE-72-2005 SPECIFICATIONS. HILLPHOENIX REFRIGERATED DISPLAY CASES FOR SALE IN THE UNITED STATES MEET OR EXCEED DEPARTMENT OF ENERGY 2017 REQUIREMENTS. NUMBERS ARE BASED ON STANDARD CASE SIZES. CONSULT ENGINEERING.

BLF-R

Rev. Date	Rev.#	Rev. Title
10-02-20	3	ENDVIEW UPDATE
05-14-20	2	DATA UPDATE





DEFROST CONTROLS							
		Electri	ic Defrost	Timed-0	Off Defrost	Hot Ga	as Defrost
	Run-Off		Termination		Termination		Termination
Defrosts	Time	Fail-Safe	Temp	Fail-Safe	Temp	Fail-Safe	Temp
Per Day	(Min)	(Min)	(°F)	(Min)	(°F)	(Min)	(°F)
4				30/*17	40		





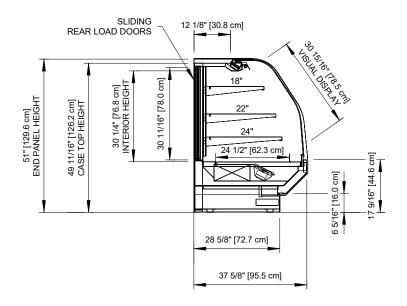


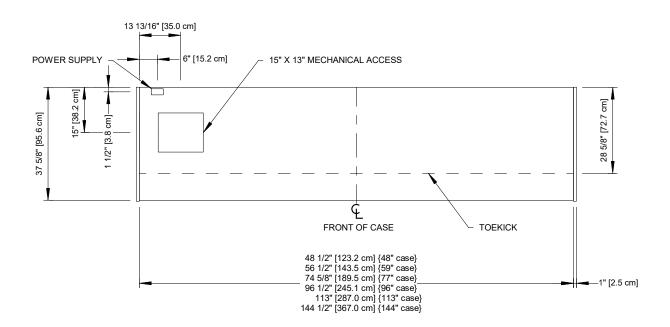
ENGINEERED FOR STORES WITH AMBIENT CONDITIONS NOT TO EXCEED 75° AND 55% RELATIVE HUMIDITY. DUE TO ENGINEERING IMPROVEMENTS SPECIFICATIONS MAY CHANGE WITHOUT NOTICE. ALL MEASUREMENTS ARE TAKEN PER ASHRAE-72-2005 SPECIFICATIONS. HILLPHOENIX REFRIGERATED DISPLAY CASES FOR SALE IN THE UNITED STATES MEET OR EXCEED DEPARTMENT OF ENERGY 2017 REQUIREMENTS. NUMBERS ARE BASED ON STANDARD CASE SIZES. CONSULT ENGINEERING.

BLF-R

Rev. Date	Rev.#	Rev. Title
10-02-20	3	ENDVIEW UPDATE
05-14-20	2	DATA UPDATE













ENGINEERED FOR STORES WITH AMBIENT CONDITIONS NOT TO EXCEED 75° AND 55% RELATIVE HUMIDITY. DUE TO ENGINEERING IMPROVEMENTS SPECIFICATIONS MAY CHANGE WITHOUT NOTICE. ALL MEASUREMENTS ARE TAKEN PER ASHRAE-72-2005 SPECIFICATIONS. HILLPHOENIX REFRIGERATED DISPLAY CASES FOR SALE IN THE UNITED STATES MEET OR EXCEED DEPARTMENT OF ENERGY 2017 REQUIREMENTS. NUMBERS ARE BASED ON STANDARD CASE SIZES. CONSULT ENGINEERING.

BLF-R

Rev. Date	Rev.#	Rev. Title
10-02-20	3	ENDVIEW UPDATE
05-14-20	2	DATA UPDATE

