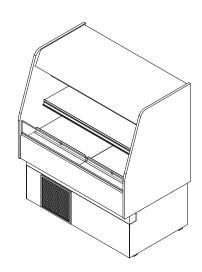


## **GENERAL NOTES:**

• "---" Indicates that the feature is not an option on this case model and/or the data is not yet available at this time.



SHIPPING WEIGHT				
Case	Weight			
CF-SC				







CF-SC

Rev. Date	Rev.#	Rev. Title
12-03-20	1	NEW STANDARDS



ALL MEASUREMENTS ARE TAKEN PER ASHRAE-72-2005 SPECIFICATIONS. HILLPHOENIX REFRIGERATED DISPLAY CASES FOR SALE IN THE UNITED STATES MEET OR EXCEED DEPARTMENT OF ENERGY 2017 REQUIREMENTS.



SYSTEM REQUIREMENTS							
Case Length	Volts	Phase	Total Amps	Minimum Circuit Ampacity	Maximum Overcurrent Protection		
2'	120	1	5.8	5.8	9.7		
4'	120	1	20.77	11.9	20.3		

SYSTEM REQUIREMENTS							
Case Length	Volts	Phase	Minimum Circuit Ampacity	Maximum Overcurrent Protection			
2'	120/208	1	4.6	8.8			
4'	120/208	1	10.5	18.9			

ELECTRICAL DATA							
	Fans	High Efficiency Fans		Anit-Condensate Heaters			
Case	Per	120 Volts		120	Volts		
Length	Case	Amps	Watts	Amps	Watts		
2'	1	0.30	25	.04	4.5		
4'	2	0.60	25	.08	9.0		

LIGHTING DATA						
			Cle	arvoyant 4 (Per Lig	LED Light Row)	nting
	Lights			rd Power or Shelf)		Power nice)
Case	Per	Light	120	Volts	120	Volts
Length	Row	Length	Amps	Watts	Amps	Watts
2'	1	2'	0.02	1.9	0.03	3.8
4'	1	4'	0.05	5.9	0.12	14.9

GUIDELINES AND CONTROL SETTINGS						
	24hr Energy		Discharge Air			
Case Length	Usage (kWh/ft)	Discharge Air (°F)	Velocity (FPM)			
2'	5.78	26	147			
4'	10.98	26	161			

## **NOTES:**

- "---" Indicates that the feature is not an option on this case model and/or the data is not yet available at this time.
- · Listed discharge air velocity represents the average velocity at the peak of defrost.
- RLA Running Load Amps
- LRA Locked Rotor Amps









Rev. Date	Rev.#	Rev. Title
12-03-20	1	NEW STANDARDS



SECOND NATURE®



CONDENSING UNIT DATA									
Case				RLA	LRA			Condens	ser Fans
Length	Volts	Phase	HP	(Amps)	(Amps)	Refrig.	Grams	Amps	Watts
2'	120	1		3.9	25.1	R290	82	0.43	25
4'	120	1		8.4	41.5	R290	136	0.53	30

DEFROST CONTROLS									
			Electric Defrost		Timed-Off Defrost		Hot Gas Defrost		
		Run-Off		Termination		Termination		Termination	
Case	Defrosts	Time	Fail-Safe	Temp	Fail-Safe	Temp	Fail-Safe	Temp	
Length	Per Day	(Min)	(Min)	(°F)	(Min)	(°F)	(Min)	(°F)	
2'	6				30	45			
4'	6				30	45			





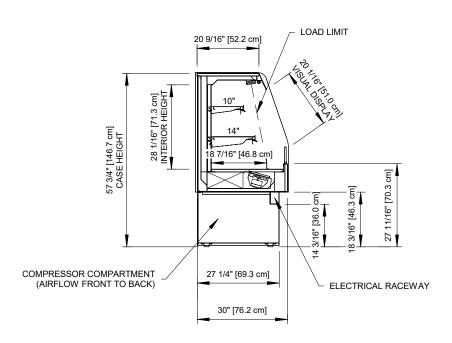


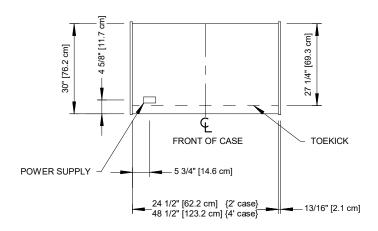


Rev. Date	Rev.#	Rev. Title
12-03-20	1	NEW STANDARDS















## CF-SC

Rev. Date	Rev.#	Rev. Title
12-03-20	1	NEW STANDARDS



ALL MEASUREMENTS ARE TAKEN PER ASHRAE-72-2005 SPECIFICATIONS, HILLPHOENIX REFRIGERATED DISPLAY CASES FOR SALE IN THE UNITED STATES MEET OR EXCEED DEPARTMENT OF ENERGY 2017 REQUIREMENTS.